





Visite la página TRAXXAS.com/manuals para descargar el instructiones en su idioma.

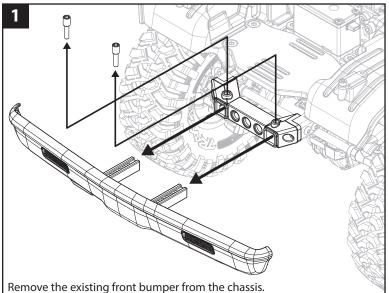
Auf TRAXXAS.com/manuals können Sie anleitung in Ihrer Sprache downloaden.

Front Bumper Installation - 1969-1972 Chevrolet® Blazer®

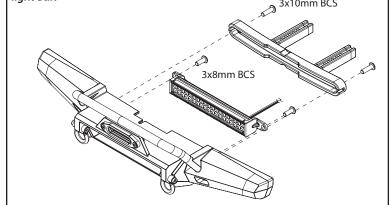
Covers Part #8869

Kit contents:

• Front bumper with bumper mount, D-Rings, and fairlead

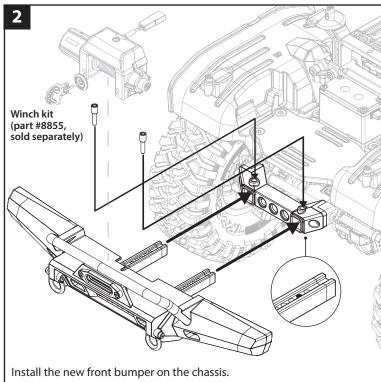


Your new front bumper is designed to work with the 8088 LED light bar (sold separately). Install it on the bumper as shown below. *The 8028 LED lighting module (also sold separately) is required to provide power to the light bar.*



Tools required:

· 2mm hex wrench



If you have questions or need technical assistance, call Traxxas at

1-888-TRAXXAS

(1-888-872-9927) (U.S. residents only)

Chevrolet® and Blazer® are trademarks of General Motors.

All copyrights and trademarks are used by Traxxas under license.